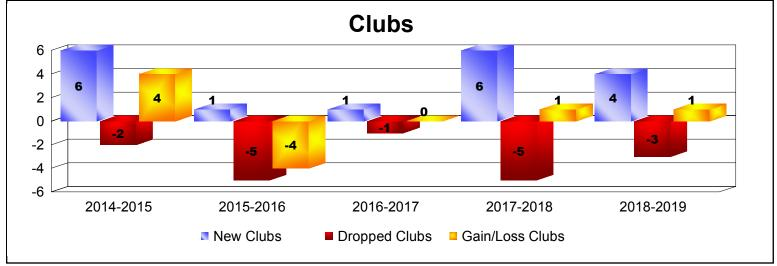
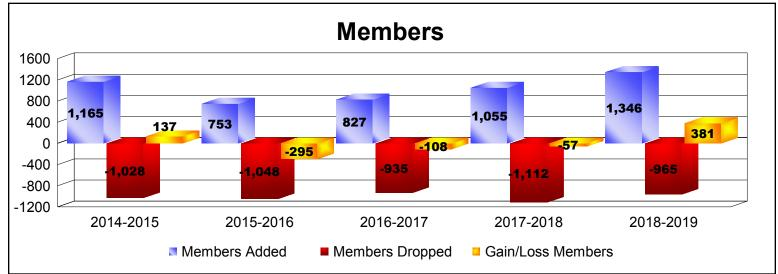
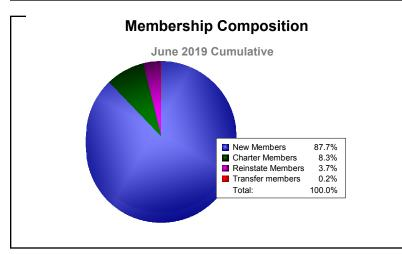
District 354 B

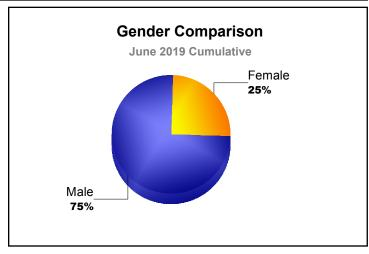
As of June 2019 Cumulative

Year	New Clubs	Dropped Clubs	Gain/ Loss Clubs	New Members	Charter Members	Reinstate Members	Transfer Members	Total Member Added	Total Members Dropped	Gain/ Loss Members
2014-2015	6	-2	4	886	250	21	8	1165	-1028	137
2015-2016	1	-5	-4	690	34	23	6	753	-1048	-295
2016-2017	1	-1	0	739	39	46	3	827	-935	-108
2017-2018	6	-5	1	815	166	68	6	1055	-1112	-57
2018-2019	4	-3	1	1181	112	50	3	1346	-965	381
Average	4	-3	0	862	120	42	5	1029	-1018	12









MBR0065 Page 1 of 1 10/3/2019 3:09:14PM